"A" - automatic modular





- Modular axial fans
- Automatic shutters
- · 12 models
- · IPX4 Splashproof
- · 3 sizes for toilets, showerrooms, bathrooms, utility rooms and kitchens
- · For walls, ceilings or windows (with window kit)
- · Standard, Pull Cord, Timer, **Humidity Control and 2 Speed**
- · Exceeds Building Regulations requirements (including new Document F)

GENERAL

- axial fans to exhaust air and fumes directly outside or through short lengths of ducting
- silent, slow-moving, delayed action auto matic shutters
- all fans with cords can be either cord operated or have cord removed and be operated via remote switch
- adjustable timer 3-15 minutes
- dynamic humidistat with night time set back and anti-hunting device
- humidistat fans with anti-vibration gasket
- easy plasterboard ceiling installation with (optional) Ceiling Ring
- window installation uses AWK window kits
- AWKDG double glazing kits available for 10 and 15cm sizes
- whisper quiet operation
- IPX4 Splashproof can safely be installed in Zones I and II

SPECIFICATION

- casings from shockproof and heat resistant plastics
- double insulated motors of shaded pole type mounted on self-lubricating, sealed ball bearings for long life
- motors incorporate thermal cut-out
- maximum ambient temperature 40°C

COMPLY WITH

- EN60335-2-80
- EC Low Voltage Directive 73/23-93/68
- EC Directive EMC89/336
- CE marked

RANGE

- A10/4A, 12/5A, standard
- A10/4CA, 12/5CA, 15/6CA pull cord or automatic
- A10/4AT, 12/5AT overrun timer
- A10/4HCTA, 12/5HCTA,
- humidistat, cord, overrun timer, neon
- A15/6H2C
 - humidistat, 2 speed, cord, neon
- A15/62R
- 2 speed, remote
- A15/6CA2 cord or automatic, 2 speed

SELV models available















automatic fan fully closed

TYPICAL SPECIFICATION

Supply and install an A15/6CA modular axial kitchen fan as supplied by Vectaire Ltd, Lincoln Road, Cressex Business Park, High Wycombe, Bucks, HP12 3RH.

The fan is to be suitable for installation either in a ceiling, wall or window, and have the facility of either being used manually (with the cord) or be operated as a fully automatic fan with remote switching. Shutters should be of the silent, slow moving, delay action type.

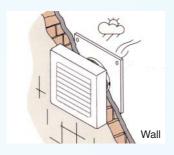
The fan should be made of shockproof and heat resistant plastic, contain a motor with sealed, self lubricating bearings and be protected with a thermal cut-out.

The fan should be double insulated, and be suitable for installation into Zones I and II. Fan to comply with all current IEE, EC and Building Regulations requirements for installation into a kitchen and be BEAB Approved.

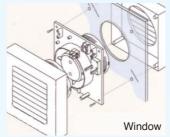
> Email: sales@vectaire.co.uk Web: www.vectaire.co.uk

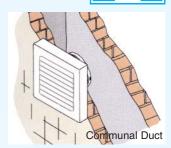
TECHNICAL CHARACTERISTICS

INSTALLATIONS

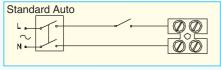





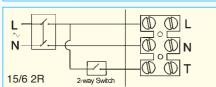




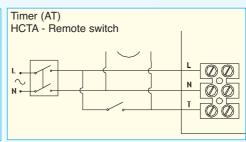
WIRING DIAGRAMS







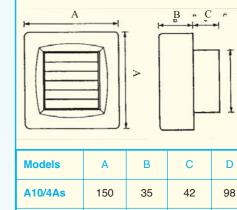
Humidistat, Cord and TImer (HCTA) (Cord Operated)



DIMENSIONS

A12/5As

A15/6As



180

210

44

46

45

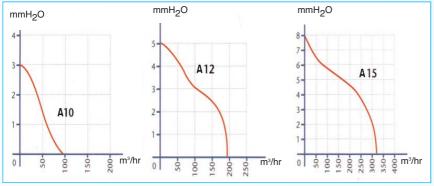
60

D

118

148

PRESSURE CURVE



TECHNICAL DATA

Model	m³/hr	litres/ sec	Max mmH ₂ 0	Max Pa	Volts	Hz	Watts	dbA	Hole dia mm	IPX4	Weight kg
A10/4As	98	27	3	29	230	50	15	41	100	yes	0.6
A12/5As	190	53	5	49	230	50	20	43	120	yes	0.85
A15/6As	104/320	29/89	8	78	230	50	25	43	150	yes	0.95

ACCESSORIES













Fixed Grille

Gravity Grille

Wall Vent Kit

Wall Duct Nit

Ceiling Ring

Window Kit

FULL RANGE OF ACCESSORIES AVAILABLE INCLUDING FLEXIBLE AND FLAT DUCTING

Tel: +44(0)1494 522333 Fax: +44(0)1494 522337 Email: sales@vectaire.co.uk Web: www.vectaire.co.uk